

## NanoScan OP400

## **Nanopositioning Piezo Objective Scanner**

The NanoScan OP400 provides the fastest step and settle time of any objective positioner available.

Its market leading positioning accuracy and resolution originates from its unique mechanical design and integral capacitive feedback sensors.

Compatible with most microscopes and objective lenses, the OP400 has user configurable settings optimized for different objective sizes, weights, and performance needs. You simply select the best setting for your particular application using the software application provided.



### **Key features**

- 400μm closed loop travel range (480μm open loop range)
- Rapid settling times even with large mass objectives
- Stainless steel construction provides greater mechanical stiffness (faster) and temperature stability (lowest drift)
- Friction free flexures deliver high stiffness and minimize off-axis motions for the highest repeatability and fastescycle times
- Tested to perform for more than 10 million full range cycles
- Capacitive positioning sensors used to give sub nanometer positioning and the best resolution, stability (low drift, and repeatability.
- Suitable for upright and inverted applications
- Connectors with built in stage calibration provide plug and play electronics which can be interchanged, minimizing system down times

### **Applications**

- Optical sectioning producing 3D images
- Autofocus systems for time lapse imaging
- High content screening
- Surface analysis
- Wafer inspection
- Scanning interferometry
- Multiphoton Microscopy



## **Specifications for NanoScan OP400 Positioner:**

Parameter	Specification
Material	Stainless Steel
Stage mass	439g
Closed Loop Range	400um
Resolution*	0.7nm under 150g load
Linearity*	0.005%
Repeatability*	1.6nm Slow PID, 50um step, 1SD
Max. Objective Load	800g (higher loads on request)
Loaded Resonant Frequency*	180Hz under 150g load
5% Settle 0.5um Step 150g/250g/500g Load*	7ms/10ms/18ms
0.5% (500nm) Settle 100um Step 150g/250g/500g Load*	30ms/35ms/45ms
Cable Lengh	2m
Objective Clearance	40mm
Optical Path Length Extension	13mm 12 mm with M32

<sup>\*</sup>Typical specifications

Notes: Please, specify when ordering objective to be used.

## **Specifications for NPC-D-6110 Controller**

Parameter	Specification
Mechanical	
NPC-D-6110 Controller Box	318mm x 240mm 90mm
Weight of Controller Box	3.0 kg
Cooling	Convection cooled - temperature controlled fans
Electrical	
Power input	100 to 240 VAC nominal 47 to 63 Hz
Connectivity	
USB - Type B Connector	2.0 compliant
Analog input command	BNC - 0 -10V (+/- 10V max)
Analog position monitor output	BNC - 0-10V (+/- 10V max)
"TRIG" input/"TRIG" output "IN-POS" output and quadrature interface	25 pin D-type socket - 5V TTL
Controller synchronizing signals	9 pin D-type socket
Enviromental - Operational	
Temperature	10 to 40C
Relative humidity	5 to 80%

<sup>\*</sup>Typical specifications

# NanoScan OP400 System Ordering Information

Part Number	Description
QGOP400-UP-01	System incorporating NanoScan OP400 (0-500g load) for upright microscopes using objective lenses and NPC-D-6110 controller
QGOP400-INV-D1	System incorporating NanoScan OP400 (0-500g load) for inverted microscopes using objective lenses and NPC-D-6110 controller
QGOP400-UP-HL-D1	System incorporating NanoScan OP400 (350-800g load) for upright microscopes using objective lenses and NPC-D-6110 controller
QGOP400-INV-HL-D1	System incorporating NanoScan OP400 (350-800g load) for inverted microscopes using objective lenses and NPC-D-6110 controller

# Microscopes Thread Adapter Ordering Information

Part Number	Description
QG-OP-MIC-RMS	Microscope adapter RMS
QG-OP-MIC-M25	Microscope adapter M25 x 0.75
QG-OP-MIC-M32	Microscope adapter M32 x 0.75
QG-OP-MIC-M27	Microscope adapter M27 x 0.75
QG-OP-MIC-W26	Microscope adapter W26 (M26 X x 1/36'')

## **Objective Lens Adapter Ordering Information**

Part Number	Description
QG-OP-OBJ-RMS	Objective adapter M32 x 0.75 to RMS
QG-OP-OBJ-M25	Objective adapter M32 x 0.75 to M25 x 0.75
QG-OP-OBJ-M27	Objective adapter M32 x 0.75 to M27 x 0.75
QG-OP-OBJ-W26	Objective adapter M32 x 0.75 to W26 (M26 x 1/36")

# Parfocal Objective Spacer Ordering Information

Part Number	Description
QG-OP-SPACE-RMS	Objective lens spacer RMS
QG-OP-SPACE-M25	Objective lens spacer M25 x 0.75
QG-OP-SPACE-M32	Objective lens spacer M32 x 0.75
QG-OP-SPACE-M27	Objective lens spacer M27 x 0.75
QG-OP-SPACE-W26	Objective lens spacer W26 (M26 x 1/36")



#### **NPC-D-6110 Controller**

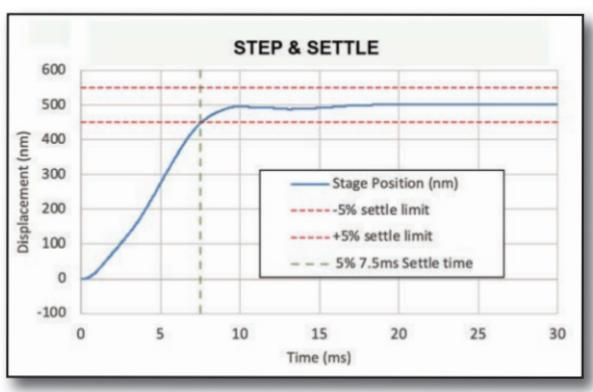


- The powerful digital controller drives the OP400 at the fastest speeds possible.
- Motion control algorithms with acceleration/deceleration control and active damping reduce overshoot.
- Velocity control algorithm gives ultra-smooth ramps for applications such as focus stacking or focus bracketing.
- Market-leading 20 μs update rate
- Fastest recovery time between z-stacks, providing enhanced time resolution
- Selectable tuning presets which optimize for step settle with different loads such as incubator

## **Interfacing**

- Analog command input and position output (0-10 V) for compatibility with existing systems.
- Digital commands over USB for maximum accuracy with a DLL interface for customer software. In-position digital outputs can be used to control camera imaging by providing rapid z-stacking.
- Digital quadrature/step-and-direction commands allow high-speed control with a standard 2-wire motion controller interface, without the need for expensive high-precision ADCs/DACs.
- Playback of custom-programmed waveforms such as constant-velocity profiles. Separate digital trigger outputs can be activated at custom-defined points to control external equipment such as camera imaging.
- Compatible with Queensgate Nanobench, Micro-Manager, Metamorph, Elements via RS232C, and other customer software using the DLL interface provided.
- Can be connected to Prior ProScan III for integrated fine z-control.

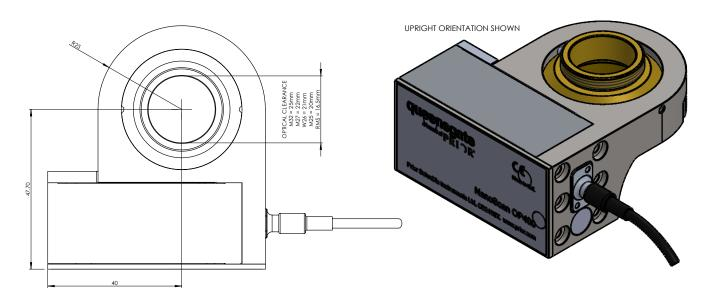
### **Step and Settle Time**

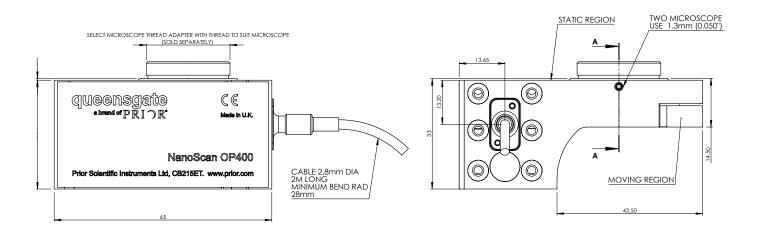


Settling time off the NanoScan OP400 stage with NPC-D-6110 controller with 150g load.



## **Dimensional Drawings**





#### **UNITED KINGDOM**

Prior Scientific Instruments Ltd. Units 3-4 Fielding Industrial Estate Wilbraham Road, Fulbourn Cambridge, CB21 5ET United Kingdom Email: inquiries@prior.com

Email: inquiries@prior.com Phone: +44 (0)1223 881711

#### U.S.A.

Prior Scientific, Inc. 80 Reservoir Park Drive Rockland, MA. 02370 U.S.A.

Email: info@prior.com Phone: +1 781.878.8442

#### **GERMANY**

Prior Scientific Instruments GmbH Maria-Pawlowna-Str. 4 D-07743, Jena, Germany Email: jena@prior.com Phone: +49 (0) 3641 24 20 10

#### **JAPAN**

Kayabacho 3rd Nagaoka Bldg 10F, 2-7-10, Nihonbashi Kayabacho, Chuo-Ku, Tokyo103-0025, Japan Email: info-japan@prior.com Phone: 03-5652-8831

#### CHINA

Prior Scientific Instruments (Suzhou) Ltd. Room 1812, Honghai Building, 72 Xingdu Street, Suzhou Industrial Park, Suzhou, 215000 China Email: info-china@prior.com Phone: +86 (0)512 6617 5866



